Advania Subscription Invoices

Setup and instructions





Advania Subscription Invoices

1. SETUP ADVANIA SUBSCRIPTION INVOICES

First, we need to download data from setup data service.

Go to Company Information to check if your Registration No. is filled up

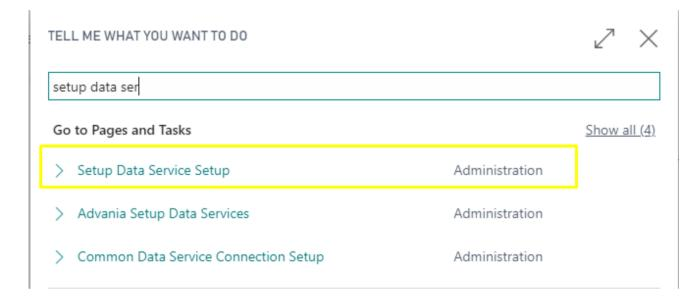
TELL ME WHAT YOU WANT TO DO		$ \mathbb{Z} \times $
comp infor		
On current page (Sales Order Processor)		
Go to Pages and Tasks		
> Company Information	Tasks	
> Intercompany Inbox Transactions	Tasks	
> Handled Intercompany Inbox Transactions	Lists	

Didn't find what you were looking for? Try exploring

\leftarrow) +	ī	√ SAVED	
	Company	Information				
	📕 Copyright Advania, Icel	and 🗖 Data Services 🛛 N	lore option:	5		
	General					Show more
ſ	Registration No.	5902697199	Cont	act Name	Adam Matthíasson	
	Name · · · · · · · · · · · · · · · · · · ·	CRONUS Ísland hf.	Phor	ne No. · · · · · · · · · · · ·	+354 999 9999	
	Address	Vínland 1	VAT	Registration No.	10487	
	Address 2	Vesturbæ	GLN			
	City · · · · · · · · · · · · · · · · · · ·	Vesturvík …	Use	GLN in Electronic		
	Post Code	999	Pictu	ire · · · · · · · · · · · · · · · · · · ·	+	
	Country/Region Code	IS \checkmark]			



Now we need to enable Setup Data Service, go to search bar and type Setup Data Service



Make sure that enable button is checked

	2
Setup Data Service Setup	
Process Data Setup More options	
🎰 Authentication 🛛 🕰 Data Services 🛛 🛱 User Messages	хô
General	
Enabled · · · · · · · · · · · · · · · · · · ·	
You must disable the service before you can make changes.	
Authentication	

Now go to Advania Setup Data Service to download all necessary data



TELL ME WHAT YOU WANT TO DO Image: Comparison of the setup data advania setup data Image: Comparison of the setup data Go to Pages and Tasks Image: Comparison of the setup data data > Advania Setup Data Services Administration

Didn't find what you were looking for? Try exploring

Click on *Download* action to download general data from server.

Search Manage Assisted Setup Download Company Settings Status	\leftarrow	ADVANIA SETUP DATA SE	RVICES WORK DATE	1/27/2022			
		🔎 Search Manage	🕵 Assisted Setup	🕏 Download	🚦 Company Settings	Susiness Setup	\ ≡
General Ledger Setup Data In Use		Description				Status	
		General Ledger Setup D	ata		:	In Use	

Click on Prepare action to start action

Manage	🕒 Prepare	× R	eset Start More options	
VIEW - DO	OWNLOAD ADVA	ANIA SE	TUP DATA - GENERAL LEDGER SETUP DATA	\swarrow \times
Tables	Manage	ł		
	Table ID ↑		Table Caption	Current No. of Records
\rightarrow	3		Payment Terms	16
	4	÷	<u>Currency</u>	47
	5		Finance Charge Terms	2

After data is prepared click on *Start* action to start downloading



/lanage	🕒 Prepare	🗙 Reset	Start	More options	
/IEW - DC	WNLOAD ADVAI	NIA SETUP [)ATA - GENERA	AL LEDGER SETUP DATA	2>
Tables	Manage				
	Table ID ↑	Table	e Caption		Current No. of Records
\rightarrow	3	: Payn	nent Terms		16
	4	Curr	ency		47
	5	Final	nce Charge Teri	ms	2
ELL ME \	al Setup Page	TO DO			2
manual s	e				
Go to Pa	ges and Tasks				
> Manu	ual Setup			Administration	
> My N	Nanual Setup			Administration	
> Cash	Flow Manual Exp	oenses		Lists	

Find *Advania – Subscription* and open setup page to enable solution



MAN	NUAL SETUP WORK DATE: 1/3	27/20	022		√ SAVED	
2ر	Search Search Den in Excel		More options			\ ≣
	Name 1		Extension Name	Description	Category	Keywords
	Accounting Periods		Base Application	Set up the number of accounti	Finance	Accounting
	Activities		Base Application	Set up or update Activities.	Relationshi	Activities.
	Advania - Icelandic Reports		Advania IS Reports	Icelandic Reports	General	General Lec
	Advania - Purchase Addons		Advania Purchase Addons	Define basic purchase addons s	. General	Purchase, A
\rightarrow	Advania - Subscription	÷	Advania Subscription Invoices	Setup subscription invoice servi	. General	Subcription
	Analysis by Dimensions	÷	Base Application	Set up which dimension values .	Finance	Dimensions
	Bank Account Posting Gro		Base Application	Set up posting groups, so that	Finance	Bank Accou
	Bank Export/Import Setup		Base Application	Set up file formats for exportin	Finance	Bank, State
	Business Relations		Base Application	Set up or update Business Relat	. Relationshi	Business Re
	Cash Flow Setup		Base Application	Set up the accounts where cash	. Finance	Cash Flow
	Close Opportunity Codes		Base Application	Set up or update Close Opport	Relationshi	Close Oppo
	Company		Base Application	Make general company settings.	General	Company
	Cost Accounting Setup		Base Application	Set up general ledger transfers	Finance	Cost, Accou

Go to Action tab and click on Download Setup Data Service

\leftarrow		√ SAVED	0 1	2
	Subscription Setup			
	Copyright Advania, Iceland <u>Actions</u> Fewer options			
	🕒 Download Setup Data 開 Copyright Advania, Iceland 🛛 🔇 Version			56
	General			_
	Subscription Invoices *			
	Enabled · · · · · · · · · ·			

If the download was successful Subscription invoices Nos. will be populated, and then just click on *Enable button* to enable the setup



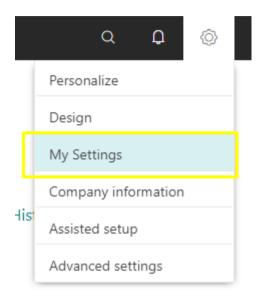
		+		√ SAVED	0 2	
Subscription Se	etup					
🗒 Copyright Advania, Iceland	Actions Fewer optio	ns				
🕞 Download Setup Data 🛚 🗒 Co	pyright Advania, Iceland	🕜 Ve	rsion			
General						
Subscription Invoices ÁSKR	\sim	You	must disable	the service before you can mak	e changes.	
Enabled · · · · · · · · · · · · ·						



2. USER MANUAL

There is a special Role Center for Subscription Invoice called **SUBSCRIPTION.**

Go to My Settings to change role center for custom role center.





2

EDIT - MY SETTINGS

Role	Sales Order Processor	
Company · · · · · · · · · · · · · · · · · · ·	CRONUS Ísland hf.	
Work Date	1/27/2022	
REGION & LANGUAGE		
Region · · · · · · · · · · · · · · · · · · ·	English (United States)	
Language · · · · · · · · · · · · · · · · · · ·	English (United States)	
Time Zone	(UTC+01:00) Amsterdam, Berlin, Bern,	
Notifications	Change when I receive notifications.	

Your last sign in was on 08/03/20 02:30 PM.

Display ivame	
SUBSCRIPTION	\rightarrow
Advania main profile	
Test Role Center	
Accountant	
Administration	
Administration	



CRONUS Ísland hf. Posted Documents~ = Subscription Invoices Entries Posted Entries Customers Sales Invoices Sales Credit Memos HEADLINE Good afternoon!	Resources ACTIONS > Subscription Invoice > Subscr. Inv. Pr. Indexes > Subscription Invoicing > Setup > Subscr. Inv. Price Update > Price Index Worksheet	2
• o o Activities		
Subscription Cue Card V JOB QUEUE INVOICES ENTRIES POSTED JOB QUEUE EN O O O O > > > O		
Insights My Customers V	My Items \vee	
Customer No. 1 Name Phone No. Balance (LCV) 01445544 : Progressive Home Furnishings 150,673	Item No. 1 Description Unit Price 1000 Image: Reiðhjól 4.000	
01454545 New Concepts Furniture 22.332.777 10000 Navision Ísland hf. 16.905.086	1001 Ferðareiðhjól 4,000 1100 Framhjól 1,000	

A price reference service needs to be set up - linked to the Central Bank of Iceland.

Go to *Price Index Groups Page* and action *Worksheet*. Worksheet is used for downloading service and uploading newest data.

\leftarrow	PRICE IND	DEX GROUPS	WORF	(DATE: 1/2)	7/2022						√ SAVED	Д	ď	2
	,	rch + Nev	v 🛛 🖶	Edit List	Û	Delete	Process	Time Series	X	Open in Excel	Navigate	Less	∇	=
	🗎 Worl	ksheet												58
				0	ode î		Desc	iption						
	\rightarrow			C.	3	:		la neysluverðs						

To view or edit the setup of the services that are set up fetch price index amounts when you choose the *Price Index Service* action and get the latest price index amounts with *Update Price Index* action.



\leftarrow	PRICE INDEX ENTRIES	WORK DATE: 1/27/2022			
	Index Actions	Fewer options			Y
	Price Index Services	😼 Update Price Index			<i>F</i> ê
	Price Index Group Code	Price Index Time Series Code Start Date	Group Code Name	Description	Fame Name
\rightarrow	× 3 :		Vísitala neysluverðs		
	∨ З	1		Vísitala neysluverðs frá	i 1939 VIS.HAG.NV\$\$.XXX.XX
	3	1 1/27/2017			
	3	1 2/27/2017			

After activating action *Price Index Services* Page will pop up, and we need to enable service. For testing purpose, we will be using *SI-VISITOLUR service*.

✓ Search + New	Manage	Ven in Excel	\7 ≣
Code 1		Description	Enabled
ICB-PRICE-INDEXES	:	Iceland Central Bank Price Indexes Setup	
SÍ-VÍSITÖLUR		Uppsetning verðviðmiðana frá Seðlabanka Íslands	



NDEX SERVICE WORK DA	ATE: 1/27/2022		+ 1	I			√ SAVED	c 2
sí-vísitöl	UR · I	Uppsetni	ing ve	erð∖	/ið	imiðar	na frá	
Seðlabank	a Ísla	nds						
🛃 Job Queue Entry	Actions	Fewer options						
🗟 Job Queue Entry								尨
General								
Code	sí-vísitölur		Enabled -					
Description	Uppsetning v	erőviőmiőana frá Seč						
Service								
GENERAL			Request F	ilters				
Service Provider	Seõlabanki Ísl	ands						
Base Path		edlabanki.is/xmltim		ID Ť		Name	_	
	eseries/Defau	it.aspx		1		DagsFra GroupID		
Request Filter	-	&GroupID=%2&Typ	\rightarrow	3	:	Туре	_	
	e=xml							
TEMPLATE								
Data Exch. Def Code	ICB-PRICE-IN	dexes \checkmark						
Field Mapping Mar	nage							ß
Caption		Source		Default \	Value		Transforma Rule	ti
ightarrow Sannprófun verðviðn	niðunar 🕴	/Group/TimeSeries/	limeSeriesDa					

Price Index Group Code	/Group/@ID	
Price Index Time Series Code	/Group/TimeSeries/@ID	
Start Date	/Group/TimeSeries/TimeSeriesDa	
Amount	/Group/TimeSeries/TimeSeriesDa	
Group Code Name	/Group/Name	
Esmo Nomo	/Croup/TimeSeries/FameName	



?

A job queue entry for daily update of price indexes has been created.

Do you want to open the Job Queue Entries window?

		Yes	No
E ENTRY CARD WORK DA	ated, a work queue is creat ATE: 1/27/2022 • 10008609 • A	+ 🗊	∽saved ¤ 2 te Price
× To edit the job queue	entry, you must first choose the Set	On Hold action. Set On Hold	~
Process Report General	Actions Navigate Fewer optic	ons	Show more
Object Type to Run · · · · · Object ID to Run · · · · · · Object Caption to Run · · ·	Codeunit 10008609 ADV SI Update Price Indexes	Description · · · · · · · · · · · · · · · · · · ·	
Recurrence		Next Run Date Formula	
Run on Mondays		Starting Time	
Run on Wednesdays		No. of Minutes betwe	5
Run on Fridays · · · · · · · · · · · · · · · · · · ·			



After enabling the Price Index Service, we need to click on Update *Price Index* action to update price indexes with the latest data from service.

Price Index Services Update Price Index Price Index Group Code Price Index Time Series Code Start Date Group Code Name Description Fame Name 3 1 2/27/2018 2/27/2018 Fame Name 2/27/2018	Price Index Group CodePrice Index Time Series CodeStart DateGroup Code NameDescriptionFame Name312/27/2018	Index Actions	Fewer opti	ons			 ア
Group Code Time Series Code Start Date Group Code Name Description Fame Name 3 1 2/27/2018	Group Code Time Series Code Start Date Group Code Name Description Fame Name 3 1 2/27/2018 -	Price Index Services	🗟 Updat	e Price Index			Ś
3 1 3/26/2018 3 1 4/27/2018 3 1 5/29/2018 3 1 6/27/2018 3 1 6/27/2018 3 1 7/23/2018 3 1 8/30/2018 3 1 9/27/2018	3 1 3/26/2018 3 1 4/27/2018 3 1 5/29/2018 3 1 6/27/2018 3 1 7/23/2018 3 1 8/30/2018 3 1 9/27/2018 3 1 9/27/2018 3 1 9/27/2018 3 1 10/29/2018	Group	Time Series	Start Date	Group Code Name	Description	Fame Name
3 1 4/27/2018 3 1 5/29/2018 3 1 6/27/2018 3 1 7/23/2018 3 1 8/30/2018 3 1 9/27/2018	3 1 4/27/2018 3 1 5/29/2018 3 1 6/27/2018 3 1 7/23/2018 3 1 8/30/2018 3 1 9/27/2018 3 1 9/27/2018 3 1 9/27/2018 3 1 10/29/2018	3	1	2/27/2018			
3 1 5/29/2018 3 1 6/27/2018 3 1 7/23/2018 3 1 8/30/2018 3 1 9/27/2018	3 1 5/29/2018 3 1 6/27/2018 3 1 7/23/2018 3 1 8/30/2018 3 1 9/27/2018 3 1 9/27/2018 3 1 10/29/2018	3	1	3/26/2018			
3 1 6/27/2018 3 1 7/23/2018 3 1 8/30/2018 3 1 9/27/2018	3 1 6/27/2018 3 1 7/23/2018 3 1 8/30/2018 3 1 9/27/2018 3 1 9/27/2018 3 1 10/29/2018	3	1	4/27/2018			
3 1 7/23/2018 3 1 8/30/2018 3 1 9/27/2018	3 1 7/23/2018 3 1 8/30/2018 3 1 9/27/2018 3 1 10/29/2018	3	1	5/29/2018			
3 1 8/30/2018 3 1 9/27/2018	3 1 8/30/2018 3 1 9/27/2018 3 1 10/29/2018	3	1	6/27/2018			
3 1 9/27/2018	3 1 9/27/2018 3 1 10/29/2018	3	1	7/23/2018			
	3 1 10/29/2018	3	1	8/30/2018			
		3	1	9/27/2018			
3 1 10/29/2018	3 1 11/29/2018	3	1	10/29/2018			

After activating the action, pop up window will show up, and you can choose option that you prefer, for testing purpose you can choose *Allow Once*.

The extension 'Advania Subscription Invoices by Advania' is making a request to an external service. Do you want to allow this request?

- Allow Always
- ⊖ Allow Once
- Block Always
- O Block Once

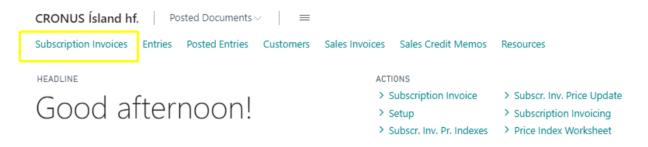
OK Cancel

If updated was successful, you will get price indexes from the current year, like it is shown in picture below.



3	1 1/30/2020
3	1 2/27/2020
3	1 3/27/2020
3	1 4/29/2020
3	1 5/28/2020
3	1 6/26/2020
3	1 7/24/2020
3	1 8/28/2020

Now we need to create Subscription Invoice. Go to Home Menu of customized role center and click on Subscription Invoices shortcut to open Subscription Invoice List Page.



Subscription	Invoices: All – \sim Search	+ New 🗎 Dele	ete 🛛 🕌 Posted Subscription Entries 🛛 😳	7 = 🛛 🗸
No. †	Name	Address	Post Code City Search Name	La Bloc D
		(The	re is nothing to show in this view)	



🕌 Posted Subsc	riptio	n Entries	Preview	Navigate	Fewer	options				
General									Sł	how r
Bill-to Customer	No.	014455	44	\sim	Cont	act E-Mail · · · ·				
Name · · · · · ·		Progres	sive Home Furnish	ings	Refe	rence No. · · · ·				
Name 2 · · · · ·					Sear	ch Name		PROGRESS	IVE HOME FURM	NISH
Address · · · · ·		3000 Ro	oosevelt Blvd.		Block	(ed				
Post Code		US-IL 6	1236	\sim	Phor	e No.				
City		··· Chicago	0	\sim	Last	Date Modified		8/6/2020		
Contact · · · · ·										
Contact · · · · · · · · · · · · · · · · · · ·	nage	More opt	ions							
			tions Description			Quantity	Unit	of sure Code	Unit Price	
Lines Ma		More opt				Quantity 1		sure Code	Unit Price 4,000.00	
Lines Ma Type		More opt	Description				Meas	sure Code		
Lines Ma Type		More opt	Description				Meas	sure Code		
Lines Ma Type		More opt	Description				Meas	sure Code		
Lines Ma Type		More opt	Description				Meas	sure Code	4,000.00	Lir
Lines Ma Type → Inventory Invoice	nage	More opt	Description		Payn		Meas STYK	KI	4,000.00	Lin
Lines Ma Type → Inventory	nage	More opt	Description Reiōhjól		-	1	Meas	ILE CODE	4,000.00	Lin

After you enter the data, if a price criterion is to be used, it must be specified in the lines by enabling field *Use Price Index*, if you enable it you must set up *Price Index Group Code*, *Time Series Code*, *and Price Index Start Value* under Invoice Tab.



Lines Ma	nage	Line Fewe	r options						
🔑 Dimensions	Ģ	Comments							泀
Туре		Quantity	Unit of Measure Code	Un	it Price	Line Discount %	Line Amou	Use Price Index	è
ightarrow Inventory	1	1	STYKKI	4,0	00.00	0	4,0	00 🗹	
nvoice									Show let
					Price	Index Start Value			
nvoice ast Invoice Date irst Invoice Date						Index Start Value		AR	460
ast Invoice Date	<u>.</u>	8/6/2020			Paym		14 DAG	AR	460
ast Invoice Date		8/6/2020			Paym Paym	ent Terms Code	14 DAG	AR	Show les

If we already created invoice for the Resource/Inventory or Service, and after that prices of that types is updated, we can update the prices on the invoice by clicking on action *Subscr. Inv. Price Update*.

CRONUS IS	Posted Documents \smallsetminus \equiv	1				
Subscription Invoice	es Entries Posted Entries C	Customers Sales Invoices Sales	Credit Memos	Resources		
Subscription Invoices:	: All – – – – – Ne	w 📋 Delete 🛛 🕌 Posted Subscriptio	on Entries 📑 Sub	scription Invoicing	🚭 Subscr. Inv. Price Update	Prev
No. ↑	Name	Address	Post Code	City	Search Name	
Á-000001	Adatum Corporation	Station Road, 21	810	Reykjavík	ADATUM CORPORATION	

You can specify data if you want, or you can run it empty, so it will go through all invoices and it will update prices where every is need to.



ilter: Subscription Invoice	
No	~
Bill-to Customer No.	~
+ Filter	
ter totals by:	
Filter	

Prices will be updated unless Price Method is set to *Fixed Unit Price*.

Lines	Manage	Line	Fewer options				
Туре		No.	Description	Use Price Index	Price Method		(
\rightarrow Invent	ory :	1896-S	ATHENS-skrifborð		Fixed Unit Price	~	

Also if you want to invoice in different currency, you can set that up in lines, you need to disable **Use** *Price Index Price* field, fill out the *Bound to Currency Code and Relational Price Exch. Rate* fields.

Use Price Index	Price Method	Quantity	Unit of Measure Code	Price Bound to Currency Code		Relational Price Exch. Rate	Price Bound Exchange Rate
	Bound to Cur	0	STYKKI	EUR	×	K	0.0
					-		



You can choose the Currency Exchange Rates from the list, for the testing purpose you can use the latest rates. Remember that when posting price will be affected.

	🔎 Search	+1	New	🐯 Edit List	📋 Delete	Open in Excel				
С	URRENCY EX	ХСНА	ANGE	RATES - EUR						\swarrow
	Starting Date ↑	2		Currency Code↑ ▼	Relational Currency Code	Exchange Rate Amount	Relational Exch. Rate Amount	Adjustment Exch. Rate Amount	Relational Adjmt Exch Rate Amt	Fix Exchange Rate Amount
\rightarrow	1/2/2013		÷	EUR		100.0	8,756.1113	100.0	8,756.1113	Currency
	4/2/2013			EUR		100.0	8,749.7733	100.0	8,749.7733	Currency
	12/31/2015	5		EUR		1.0	141.71	1.0	141.71	Currency
	1/1/2018			EUR		1.0	64.8936	1.0	64.8936	Currency
	1/8/2019			EUR		1.0	135.9	1.0	135.9	Currency
	9/2/2020			EUR		1.0	164.5	1.0	164.5	Currency
									ОК	Cancel

You can see what the invoice looks like, amounts, etc. by going to Preview action

\leftarrow	VOICE CARD WORK DATE	: 1/27/2022	Ø	+	<u>ا</u>	√ SAVED	c 2
	Á-000001	· Progres	sive H	lom	ne Furnis	shings	
	🕌 Posted Subscription Ent	ries 👼 Preview	Navigate	Fewer	options		0
	General						Show more
	Bill-to Customer No.	01445544	\sim	Conta	ct E-Mail · · · · · · ·		
	Name · · · · · · · · · · · · · · · · · · ·	Progressive Home Furr	nishings	Refere	ence No.		
	Name 2			Searc	h Name	PROGRESSIVE HOME FU	RNISHI
	Address · · · · · · · · · · · ·	3000 Roosevelt Blvd.		Block	ed		
	Post Code	US-IL 61236	\sim	Phone	No		
		r					



Subscription Invoice Preview

Filter								
Period · · · · · ·				01/01/2201/31/22				
Туре		Quantity	Unit Price	Line Discount %	Line Discount Amount	Line Amount	Use Price Index	
ightarrow Inventory	÷	1	4,111.00	0	0	4,111		
Totals		_						
Total Quantity				1 Total Li	ne Amount · · · ·			4,111

Subscription Invoicing:

Sales invoice created with appropriate delimitation and Sales invoice created. You can set certain boundaries for organization, such as what contracts to create, etc. It is not necessary to set a date limit when accounts have been created except when creating for the first time and last charged is empty.



Or click on action from Subscription Invoice List Page



Subscription Inv	/oices	Entries Posted Entries	Customers Sales In	voices Sales Credit Memos	Resources		
Subscription In	voice	s: All ~ / \wp Search	+ New 📋 Delete	Posted Subscription Entries	🕞 Subscription Invoicing	🕏 Subscr. Inv. Price Update	preview
NO. †		NAME	ADDRESS	POST CODE	CITY SEARCH	NAME BLOC	LAST INVOIC DATE
Á-000001	÷	Progressive Home Furnishings	3000 Roosevelt Blvd.	US-IL 61236	Chicago PROGRES	SSIVE HOME FURNISHIN	7.8.2020

SUBSCRIPTION INVOICING

Options

Salesperson Code	ВВ	\sim
Invoice Posting Date	8/6/2020	
Invoice Line	july	
Payment Terms Code	14 DAGAR	\sim
If Amount over		0
Then use Payment Terms C		\sim

Filter: Subscription Invoice

⊠No	~
× Bill-to Customer No.	~

+ Filter...

Filter totals by:

+ Filter...

Schedule... OK Cancel



Working on it	
Creating Sales Invoice(s)	
	Cancel

A sales invoice is created where the price criteria has been taken into account (changes in the index).

You can add subscription invoice entries that are posted to the system and deal with them on the dates when creating subscription invoices.

You can go to Subscription Invoices Entries and post from there.

An example of these transactions can be, for example, that if you are charging rent through subscription invoices but then have to be charged separately for electricity and heating and this is done afterwards, then it is ideal to put it in subscription transactions with a specific date. These entries are then posted. So when a sales invoice is created from the relevant subscription invoice, these transactions are included, but only for the one time determined by the booking date.

🔎 Search	n -	New Manag	e Release Posting Invoice	Navigate Show	Attached 🛛 🚺 Open in Exce	I Actions	Navigate	Report	Less
+ New									Ń
VIEW - SALES INVOICES + New								2	\times
N0. ↑		SELL-TO CUSTOMER NO.	SELL-TO CUSTOMER NAME	EXTERNAL DOCUME NO.	SELL-TO CONTACT	POS DAT		LOCATION	4 <
1004	÷	01445544	Progressive Home Furnishings	Á-000001	Mr. Scott Mitchell	7.8.	2020	GULT	
4									•
								Clos	e